

ABS e-Certificate Validation Instructions

Fully compliant with IMO Guidelines, ABS e-Certificates will reduce administrative burdens and simplify Flag State verification.

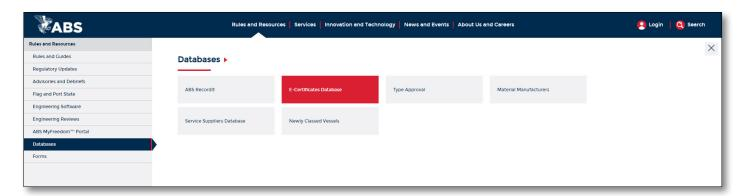
ABS has established a public site where anyone can look up and validate any ABS e-Certificate in accordance with IMO FAL.5 Circ.39/Rev. 2 requirements, either by the vessel IMO number or the certificate number.

PUBLIC ACCESS FOR QUICK VALIDATION OF E-CERTIFICATES

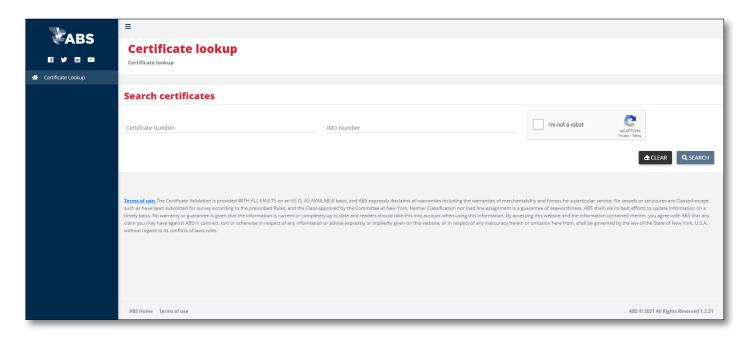
The authenticity, originality and traceability of the e-Certificates are easily verifiable.

HOW TO VALIDATE AN E-CERTIFICATE

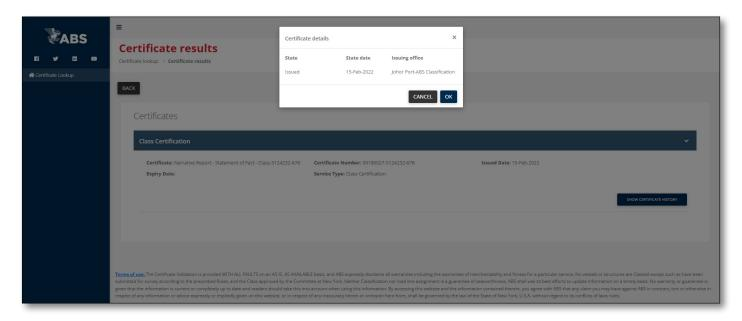
1. Go to www.eagle.org and navigate to Rules and Resources → Databases → E-Certificates Database. For direct access visit www.eagle.org/portal/#/certificate_lookup/search.



2. Enter the IMO Number or ABS Certificate Number.



3. The general certificate information will be displayed, and the certificate history can be chosen to display issuance and endorsement dates. In the event that a certificate is not authentic or valid an alert message will be displayed.



This verifies that the e-certificate meets IMO FAL.5 Circ.39/Rev.2 requirements, and has not been altered since issuance.

